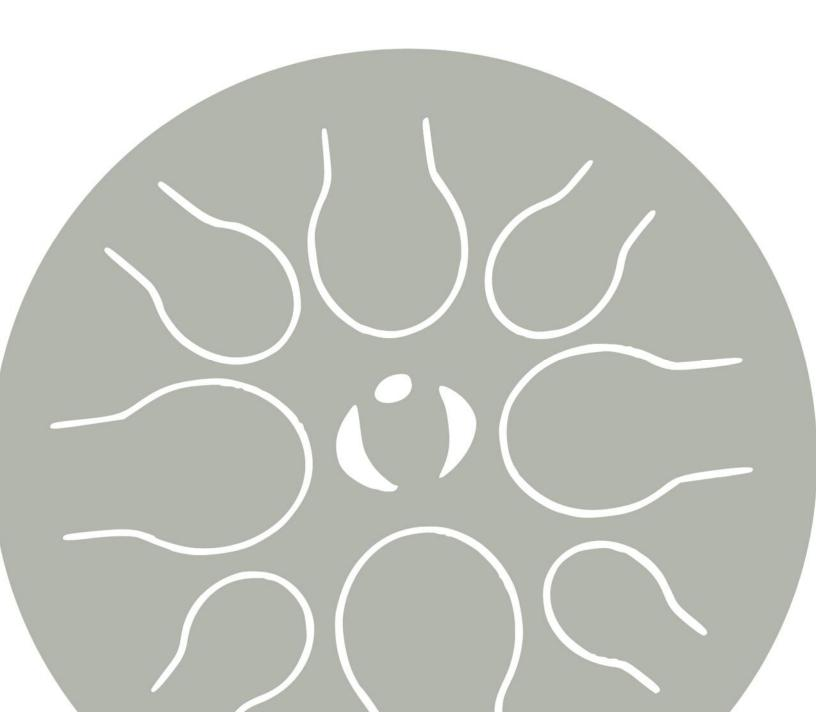
STEEL TONGUE DRUM METHOD BOOK

presented by DEEP OLIVE GOODS



STEEL TONGUE DRUM METHOD BOOK

presented by DEEP OLIVE GOODS



STEEL TONGUE DRUM METHOD BOOK

JK Kirby

Copyright $\ \ \,$ 2020 by RockPrep Publishing (ASCAP). All rights reserved.

WARNING: All patterns, arrangements, compositions, images and text of this publication are protected by copyright law. No part of this work may be duplicated or reprinted without prior permission of RockPrep Publishing, Inc.

Printed in the United States of America.

RockPrep Publishing (ASCAP) www.RockPrep.Rocks

TABLE OF CONTENTS

4 Note Patterns (Quarter notes rhythms)	
4 Note Patterns: A-I	1
4 Note Patterns: J-R	2
3-5 Note Melodies	
Hot Cross Buns (3 notes)	3
Mary Had a Little Lamb (4 notes)	3
Sleep, Baby Sleep (3 notes)	4
Rain, Rain Go Away (3 notes)	4
Ring Around the Rosy (4 notes)	5
Pop! Goes the Weasel (4 notes)	5
Nothing But the Blood of Jesus (4 notes)	6
*Go Tell it On the Mountain (5 notes)	7
*Ezekiel Saw the Wheel (5 notes)	7
There's a Hole in the Bucket (5 notes)	8
Row, Row, Row Your Boat (5 notes)	8
*This Little Light of Mine (5 notes)	9
Charlie Over the Ocean (5 notes)	10
Old MacDonald Had a Farm (5 notes)	11
*Peace Like a River (5 notes)	12
**Taps (5 notes)	13
**Reveille (5 notes)	14
8 Note Patterns (8th note rhythms)	
8 Note Patterns: A-I	15
8 Note Patterns: J-R	16

TABLE OF CONTENTS (CONTINUED)

17 Amasee (5 notes)...... 18 Alabama Gal (7 notes)..... 18 19 Amazing Grace (7 notes) 20 21 *This Train is Bound for Glory (8 notes) 22 23 Auld Lang Syne (8 notes) 24 16 Note Patterns (16th note rhythms) 25 26 Hit Songs 1970's-2000's: Rated G I Can only Imagine (6 notes) 27 My Heart Will Go On (7 notes) 28 Isn't She Lovely (8 notes) 29 Hit Songs 1980's-2010's: Rated PG Thriller (6 notes) 30 31 Don't Stop Believin' (8 notes) 32 Counting Stars (5 notes) 33

^{*}Denotes a traditional African American spiritual. Read more about the history and heritage of these songs in the Preface of the Songbook.

^{**}Denotes a traditional song of the United States Armed Forces. Our heartfelt thanks to all who currently serve or who previously served defending our country and freedom!

QUICK START GUIDE

1. Orient Your Drum

• Before you start playing, check to make sure your Deep Olive "O" looks like this:



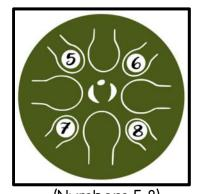
• Our "O" logo resembles a wedding ring - make sure the "O" points up (similar to North on a compass).

2. To Sticker or Not to Sticker...

- 2 sets of stickers are included with your drum. If you follow the book carefully, you may not need them. We leave that decision to you.
- If you want to use the stickers, we recommend placing them like this:



(Numbers 1-4)



(Numbers 5-8)

3. Online Tutorials

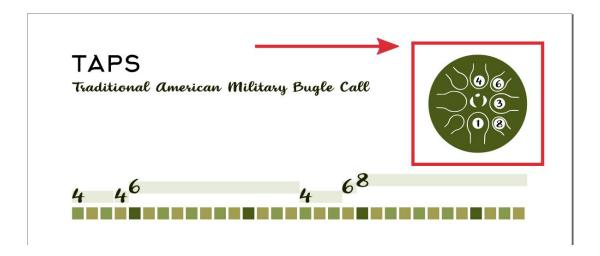
 To make learning to play more fun (and easy!), we've made video tutorials for you. Just click here to jump right into playing:

https://www.deepolivegoods.com/products/steel-tongue-drum/tutorials/

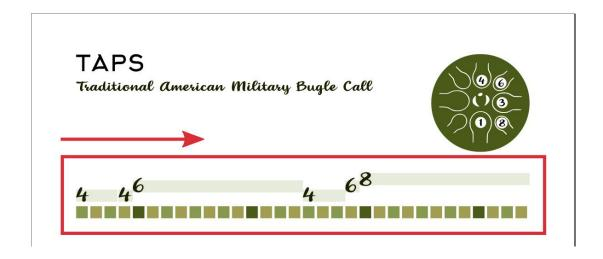
HELPFUL HINTS FOR PLAYING SONGS

1. Drum Number Guide for Each Song

• At the top Right of each page, we've included a picture of which drum note numbers are needed for the song or pattern(s).



- We've ordered the songs and patterns in a way that should allow you to learn how to play without needing the stickers (if you want to try).
- Read the numbers from left to right (the same as reading words in a book).



2. Tick Tock Timing

- To help you get the timing right, we put colored blocks under drum note numbers.
- The colored squares under the drum note numbers are like the "tick, tock" of a clock.



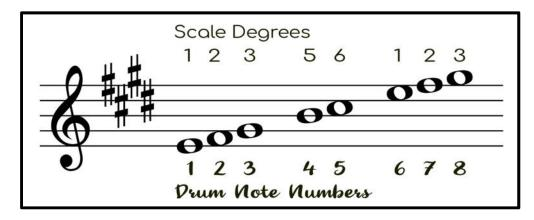
- Change to the next drum note number by counting or tracking the "ticks" and "tocks" below the note numbers.
- Hint: Each of our tutorial videos shows how to follow the drum note numbers with the proper timing:

https://www.deepolivegoods.com/products/steel-tongue-drum/tutorials/

*FOR MUSIC READERS

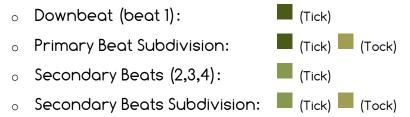
1. Notes and Keys

- Our 6" steel tongue drum is tuned to the Key of E major.
- Here are the E major Pentatonic notes on the music staff:



2. Measures, Time Signatures and Rhythm

• Measures, time signatures and rhythmic subdivision can be inferred simply by looking at the different colored "tick tock" blocks.



- Time signatures used in our songbook: 4/4, 3/4, 2/4, 6/8
- Half notes, Quarter notes, 8th notes, 16th notes, dotted rhythms and ties can be easily inferred by tracking the colored highlights behind the numbers with the "tick tock" blocks. Rests have been omitted for the sake of novice learners.

^{*}NOTE: We offer this brief explanation to music educators and other trained musicians. We have intentionally chosen graphic based notation conventions (instead of standard musical notation) in order to help young learners and novice learners to be able to play music as quickly and effectively as possible.

PREFACE

This songbook has been carefully compiled with familiar melodies and songs to start you on your journey playing the Steel Tongue Drum as enjoyable as possible. We wanted to offer a few words on the meaningful history and tradition of several of the songs we chose.

A look through the Table of Contents reveals several sections of Patterns. These patterns are not only helpful for learning the drum note numbers, but may also prove helpful if you get to use your tongue drum in a jam session with another musician. Though this drums is limited to mostly playing in the Key of E Major, it is still a valuable instrument for creating texture, melody and mood with other instruments.

You will also notice we have included several hymns and spiritual songs. The sound of the Steel Tongue Drum seems to evoke a spiritual atmosphere to many who hear it. As such, it is entirely appropriate to bring your drum to a church or spiritual gathering and play it.

We have included two songs from the United States Armed Forces. Since Deep Olive Goods is an American owned and operated company, we are honored to take every opportunity to pay respects and deepest gratitude to the fine men and women who fight to protect the land of the free and home of the brave.

Some of the hymns included in our songbook are also known as African American Spirituals. These songs are sacred to all who celebrate freedom. Though we have not included lyrics here, we would highly recommend a simple search online for the lyrics and history of these songs (pathways.thinkport.org, n.d.). Leaders in the Underground Railroad, such as Harriet Tubman were able to encode messages to African American slaves through these Spirituals (loc.gov, n.d.). A favorite songs of Mrs. Tubman's was "Swing Low, Sweet Chariot" (Dose Team, 2017). When slaves knew she was the one singing the lyrics, they understood that a path to freedom was opening up to them (harriet-tubman.org, n.d.). The importance of these Spirituals and their history cannot be understated. We have included many of these amazing songs here due to their significance and our desire to stand against oppression and dehumanization wherever it exists in our world.

The last section includes seven hit songs from the last five decades. Since we want to make as much of this music accessible to learners of every age, we have included the standard motion picture rating system for parents who

monitor their children's online activities. A few of these last titles have lyrics and videos that may not be appropriate for every age.

Since Deep Olive Goods is owned and operated by Texans, we included "Lone Star Trail" as a "tip of the hat" to our friends, family and kinfolk from Texas – Yeehaw, all ya'll!

Finally, thank you for taking this learning journey with us. We hope it will be fun and rewarding for you and others.

References

[Dose Team]. (2017, March 6). *Music Was The Secret Language Of The Underground Railroad*. Retrieved from https://medium.com/dose/music-was-the-secret-language-of-the-underground-railroad-e91b3981d21a

[harriet-tubman.org]. (n.d.). *Songs of the Underground Railroad*. Retrieved from http://www.harriet-tubman.org/songs-of-the-underground-railroad/

[loc.gov]. (n.d.). *African American Spirituals*. Retrieved from https://www.loc.gov/item/ihas.200197495/

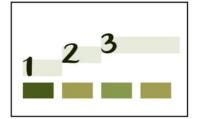
[pathways.thinkport.org]. (n.d.). Language of the Underground Railroad. Retrieved from https://pathways.thinkport.org/secrets/language.cfm

4 NOTE PATTERNS: A-I

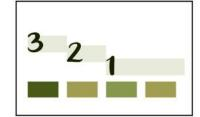
by JK Kirby



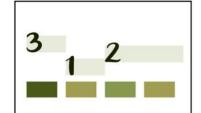




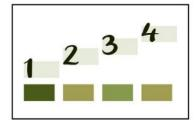
В



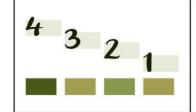
C



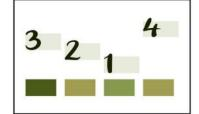
D



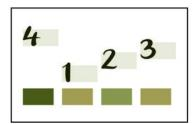
Ε



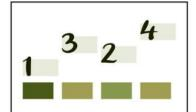
F

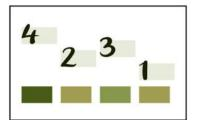


G



Н



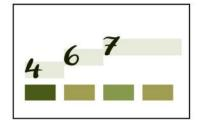


4 NOTE PATTERNS: J-R

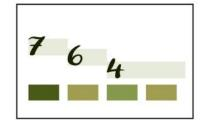
by JK Kirby



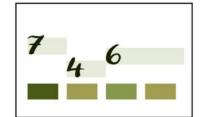




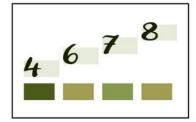









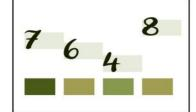




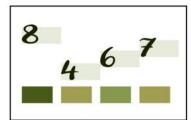




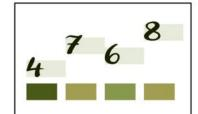




Р



Q



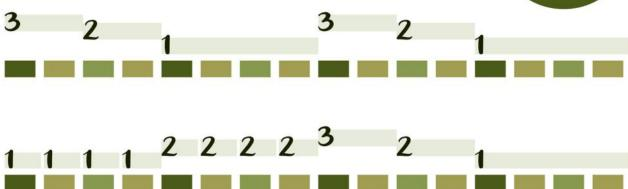
R



HOT CROSS BUNS

Traditional English Folk Song

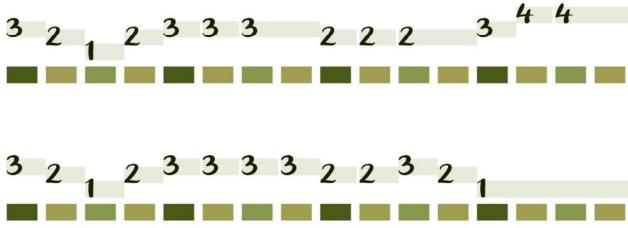




MARY HAD A LITTLE LAMB

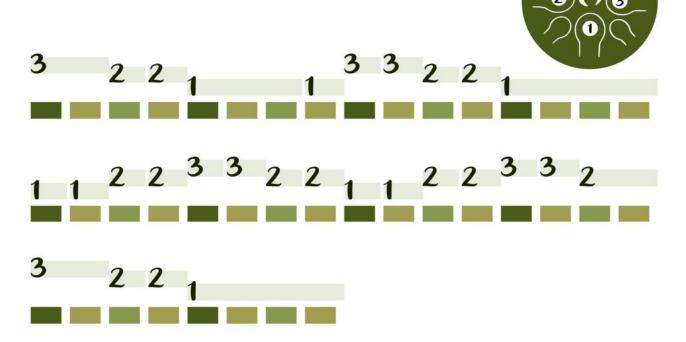
Traditional Folk Song





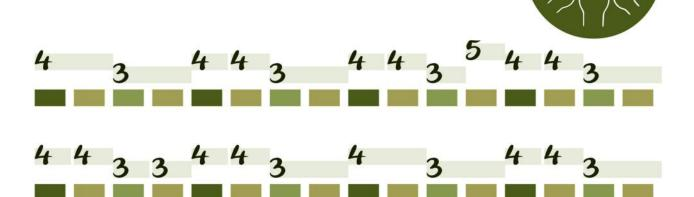
SLEEP BABY SLEEP

Traditional Folk Song



RAIN, RAIN (Go AWAY)

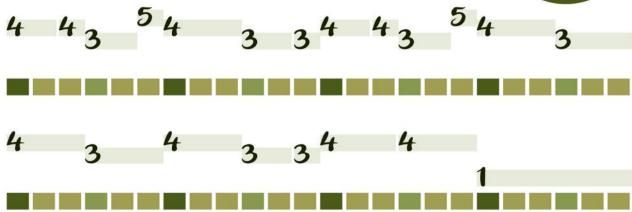
Traditional Folk Song



RING AROUND THE ROSY

Traditional English Folk Song



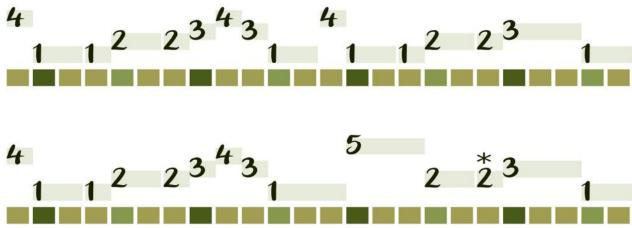


POP! GOES THE WEASEL

Traditional Folk Song

* Adapted to pentatonic - original note is A

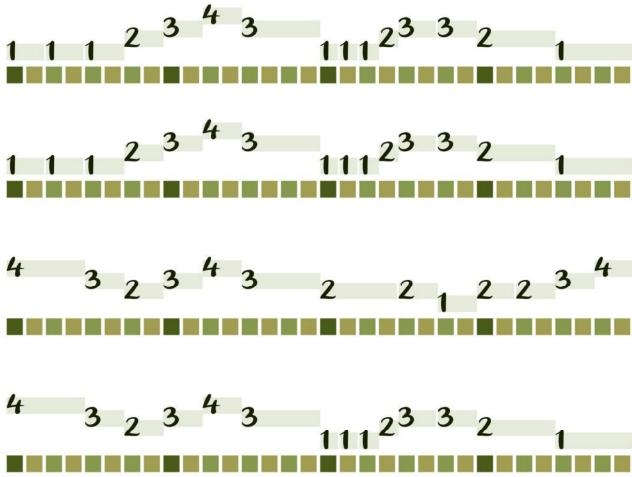




NOTHING BUT THE BLOOD OF JESUS

Traditional American Spiritual

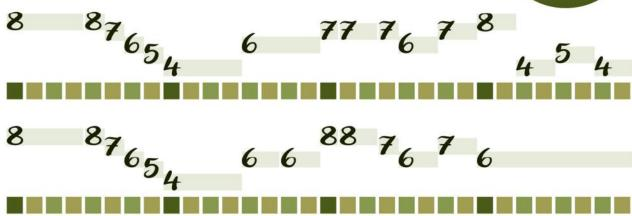




GO TELL IT (ON THE MOUNTAIN)

Traditional African American Spiritual

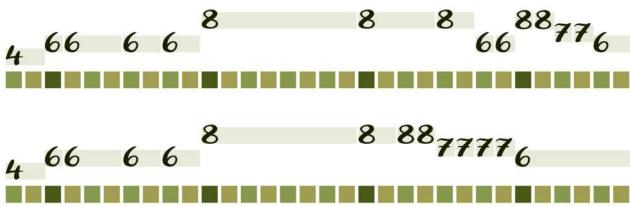




EZEKIEL SAW THE WHEEL

Traditional African American Spiritual

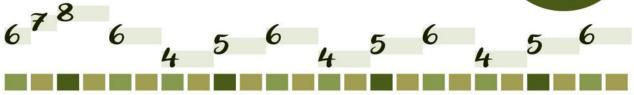





THERE'S A HOLE IN THE BUCKET

Traditional German Folk Song





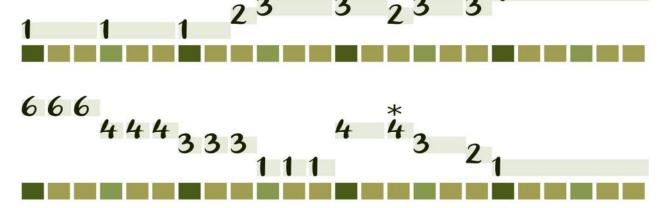


ROW ROW ROW YOUR BOAT

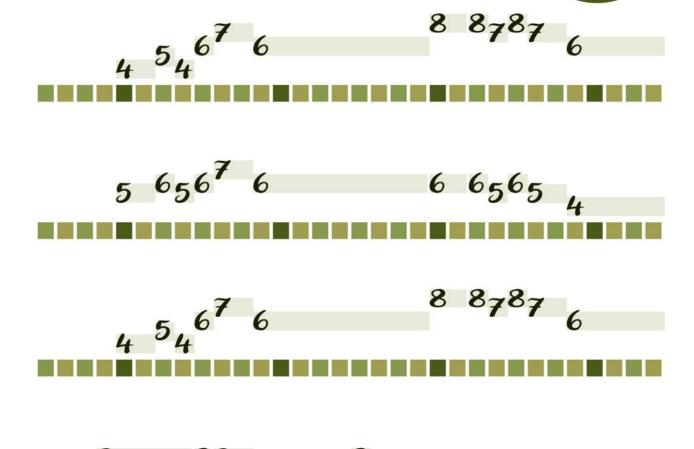
Traditional Folk Song

* Adapted to pentatonic - original note is A






THIS LITTLE LIGHT (OF MINE)




CHARLIE OVER THE OCEAN Traditional Folk Song



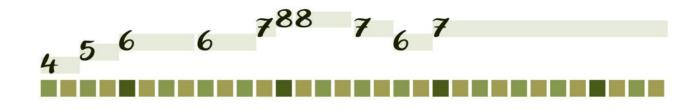
OLD MACDONALD (HAD A FARM)

Traditional Folk Song



PEACE LIKE A RIVER



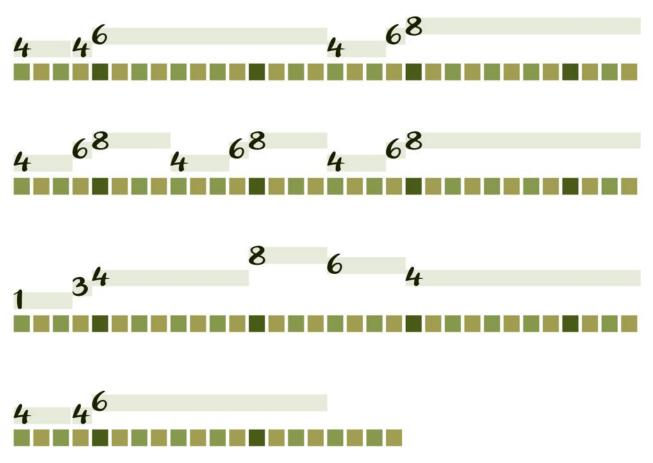




TAPS

Traditional American Military Bugle Call






REVEILLE

Traditional American Military Bugle Call



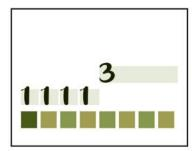


8 NOTE PATTERNS: A-I


by JK Kirby



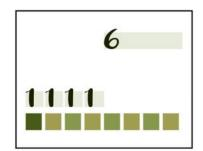




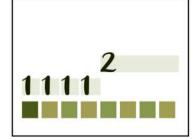





C



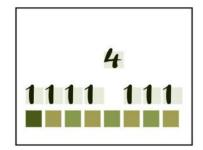




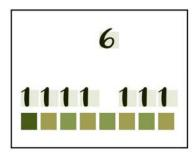









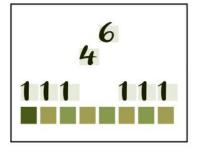
G









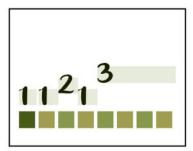


8 NOTE PATTERNS: J-R

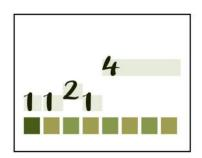
by JK Kirby



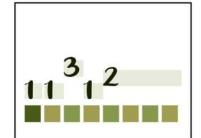




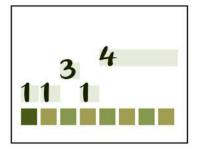




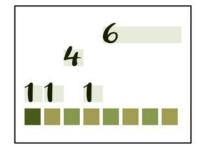




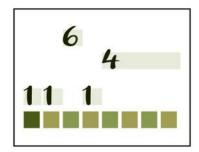




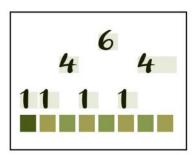




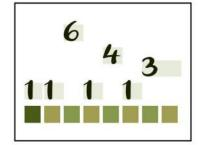




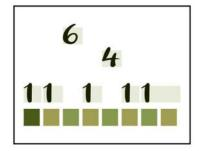
Р



Q



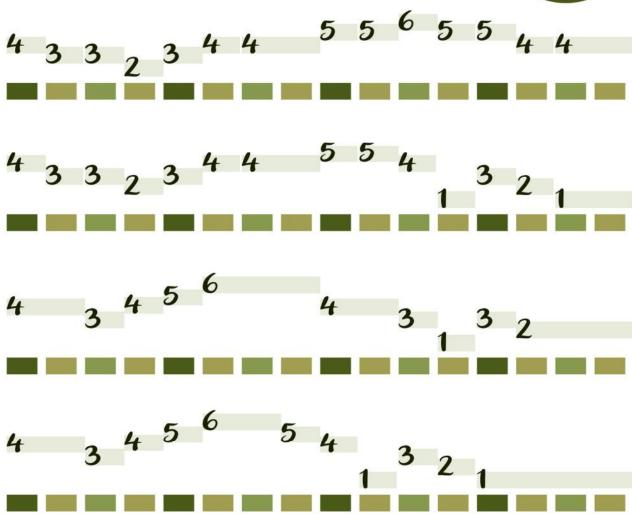
R



JESUS LOVES ME

William Bradbury, 1862 tune "China"

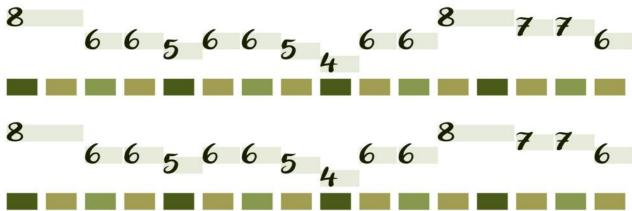




AMASEE


Traditional American Folk Song





ALABAMA GAL

Traditional American Folk Song





LONE STAR TRAIL

Traditional American Folk Song

* Adapted to pentatonic - original note is A



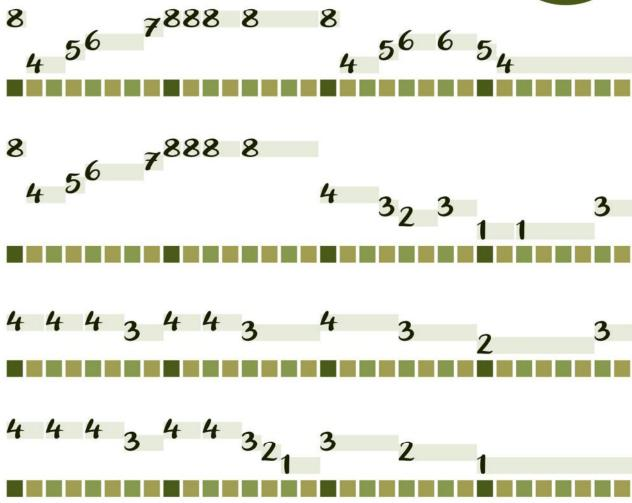




NOBODY KNOWS


(THE TROUBLE I'VE SEEN)






THIS TRAIN (IS BOUND FOR GLORY)

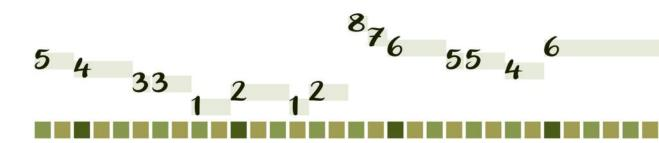




SWING LOW, SWEET CHARIOT



AULD LANG SYNE Traditional Scottish Folk Song 8₇₆ 55 4



16 NOTE PATTERNS: A-H


by JK Kirby



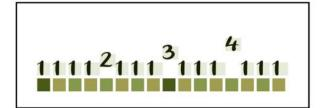




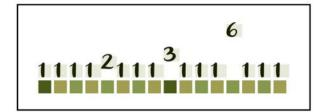




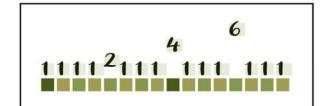
C







E



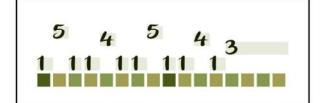




G



Н



16 NOTE PATTERNS: I-P


by JK Kirby



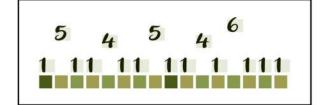




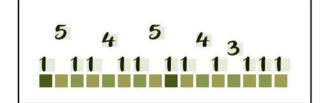




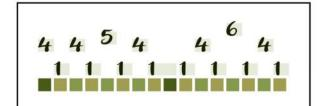
K



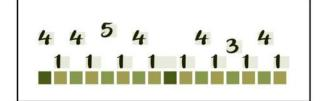




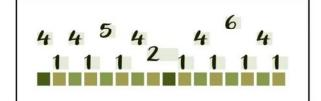
M







0





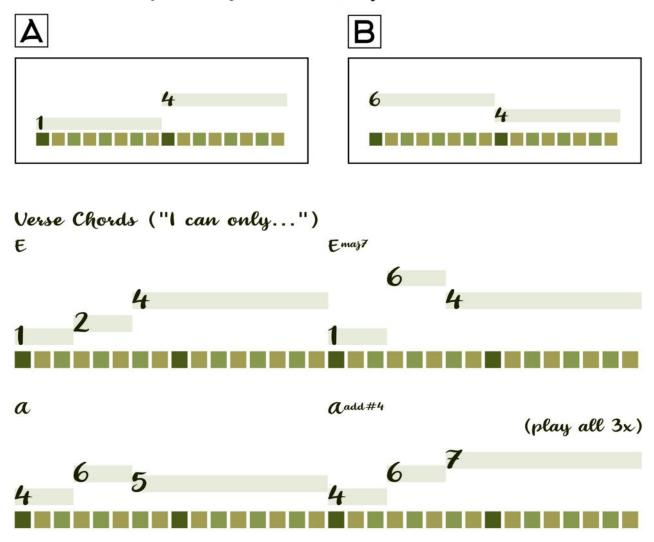


I CAN ONLY IMAGINE

Music and words by Bart Millard Made famous by MercyMe



Patterns that fit nicely with the song



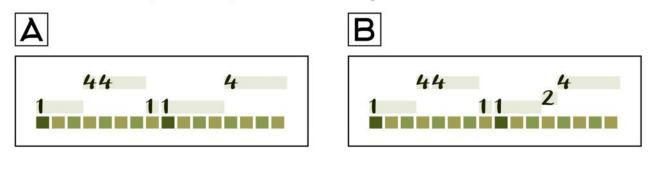
NOTE: These patterns and chords match the 2001 recording

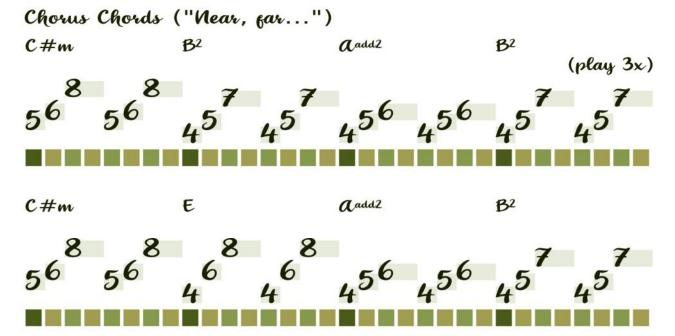
MY HEART WILL GO ON

Music by James Horner, Words by Will Jennings Made famous by Celine Pion



Patterns that fit nicely with the song





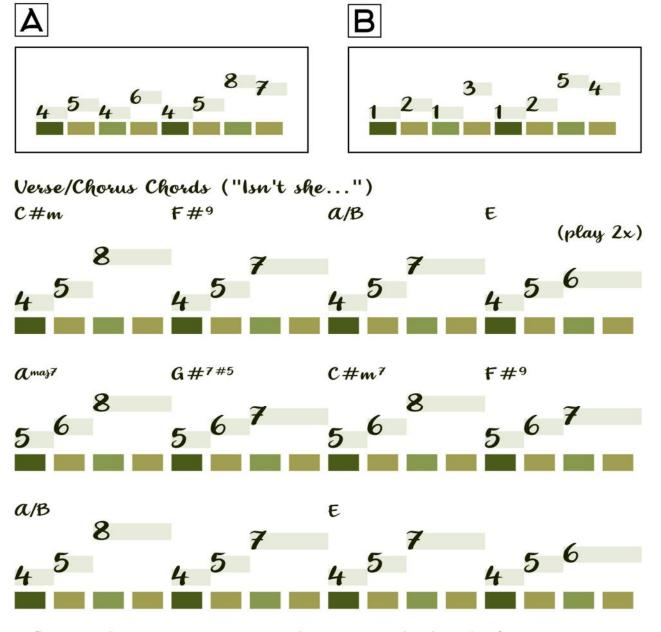
NOTE: These patterns and chords match the 1997 recording from the motion picture Titanic.

ISN'T SHE LOVELY

Music and words by Stevie Wonder Made famous by Stevie Wonder



Patterns that fit nicely with the song



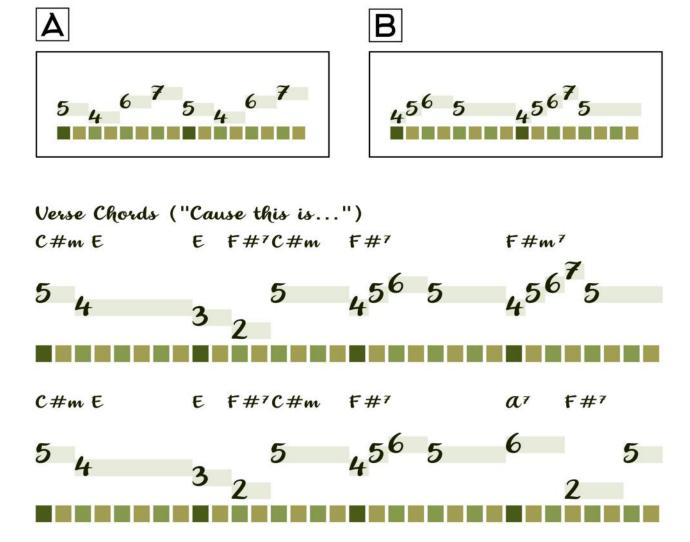
NOTE: These patterns and chords match the 1976 recording

THRILLER

Music and words by Rod Temperton Made famous by Michael Jackson



Patterns that fit nicely with the song



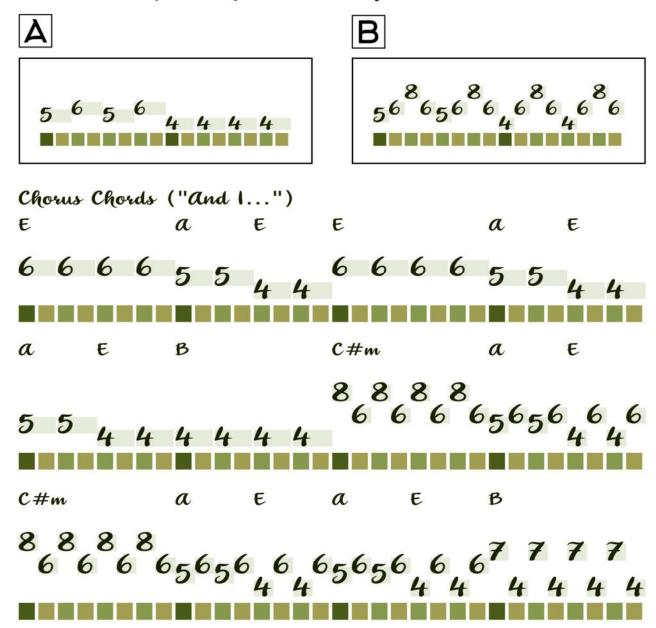
NOTE: These patterns and chords match the 1984 recording

THE CAVE

Music and words by Mumford & Sons Made famous by Mumford & Sons



Patterns that fit nicely with the song



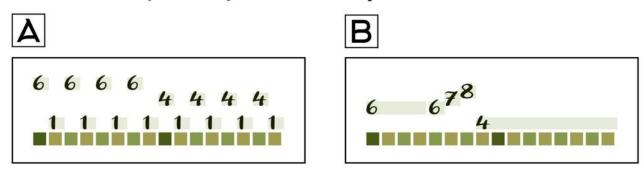
NOTE: These patterns and chords match the 2009 recording

DON'T STOP BELIEVIN'

Music and words by J.Cain, N.Schon, S.Perry Made famous by Journey



Patterns that fit nicely with the song



Chorus Chords ("Pon't Stop...")

E

B

C#m

A

4

6

4

2

2

3

4

5

7

E

B

E/G#

A

4

4

2

2

3

4

5

7

4

4

6

4

6

4

5

8

7

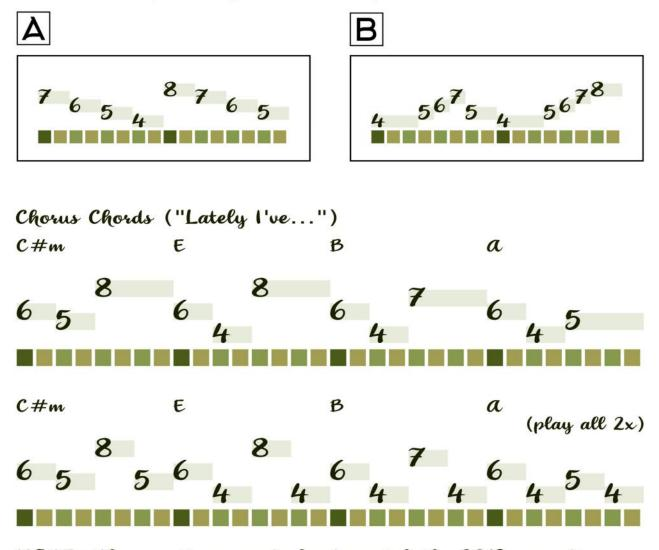
NOTE: These patterns and chords match the 1981 recording

COUNTING STARS

Music and words by Ryan Tedder Made famous by OneRepublic



Patterns that fit nicely with the song



NOTE: These patterns and chords match the 2013 recording

The solve of an above in a Dana Olive Constal
Thank you for choosing Deep Olive Goods!
For updates and new products please visit us online:
https://www.deepolivegoods.com/products/